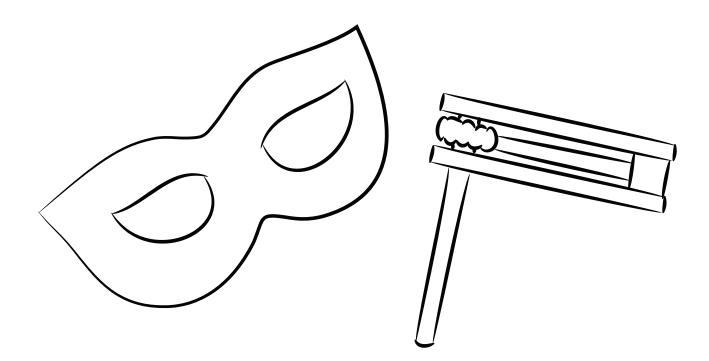
# **My Purim Packet**

#### Activities and Puzzles for Purim

Created by Sari Kopitnikoff @thatjewishmoment | thatjewishmoment.com



#### This packet belongs to: \_\_\_\_\_

# Welcome

Yay! Purim is here: a day of laughter, costumes, and hidden miracles! Enjoy this fun and educational packet to help you celebrate the day.

I hope you enjoy these activities, and please send me pictures of your completed pages! I love to share them on social media.

I didn't want to make this too easy, so I decided not to include the answers here. If you get stuck on any of the activities and need solutions, send me a message on thatjewishmoment.com. :)

My name is Sari Kopitnikoff, and I am an educator, illustrator, and author. I especially love figuring out how to use fresh ideas to bring fun and meaning to Jewish life.


> Questions? Comments? I'd love to hear from you!

Find me on Instagram or Facebook at @thatjewishmoment or send me a note on thatjewishmoment.com. There, you can subscribe to my newsletter to get more educational resources.

a, Spri Kapthet

#### **Creative Costumes**

What is this kid dressed up as? Use your imagination to create a fun Purim costume. I'd love to see what you create! Send me your drawing: thatjewishmoment@gmail.com.










### Hidden Words

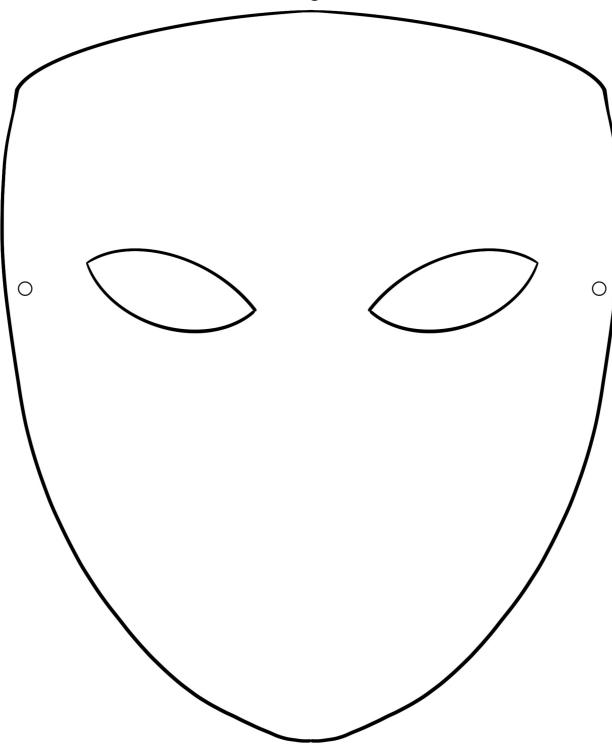
This picture contains 10 hidden Purim words. How many can you find?



© Sari Kopitnikoff | @thatjewishmoment | thatjewishmoment.com

### Mask Up


Decorate this mask! When you're done, cut it out and punch holes in the sides. Tie a string through the back and make small knots in the front. Gently poke your scissors through the mask's eyes (or have an adult do it) to allow you to see through it.



© Sari Kopitnikoff | @thatjewishmoment | thatjewishmoment.com


### Sensible Baskets

You want to make *mishloach manot* packages containing 2 or 3 items, and you want each to cost exactly \$1 total. Can you figure out what you should include?



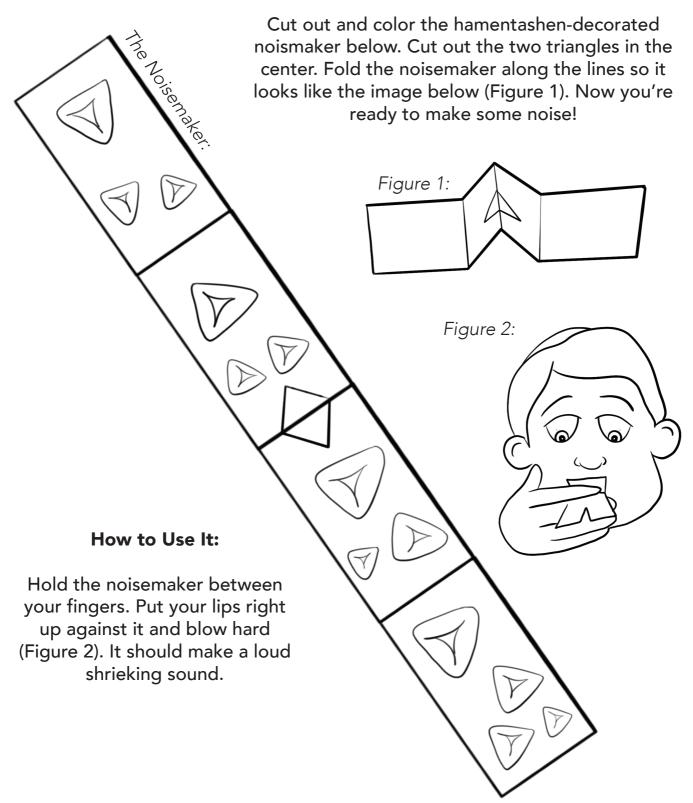
# **Coloring Page**

Color in this Purim scene below. (I'd love to see how you color yours! My colored version appears in my book and on my Instagram page.)



### Make Your Own Noisemaker

#### How to Make It:





# A special collection of activities to do while reading the *Megillah*

Bring the *Megillah* alive with the following interactive challenges. In the classroom, these can be used to prepare for Purim. At home, they can be used during *Megillah* reading.

Here are the activities included:

Getting All Feely: experiencing the emotional story of Esther

Do a Number: counting all the numbers mentioned throughout

A Search for Things: a close read of the details in the story

**Boo Who?:** keeping track of how many times the gragger is in action

## **Getting All Feely**

As you go through the *Megillah*, imagine it's your first time learning the story. Fill out the emoji chart below, listing a time in the story you felt each emotion.






Angry



Sad



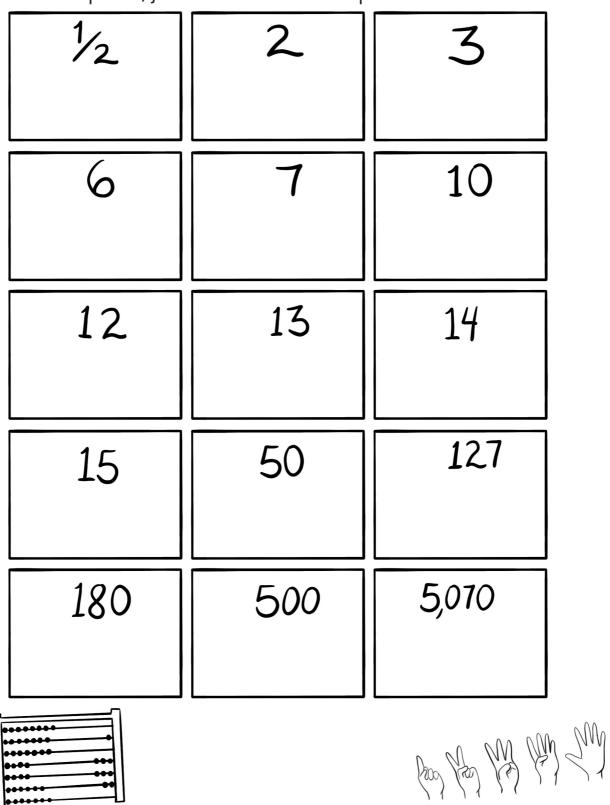
Confused



© Sari Kopitnikoff | @thatjewishmoment | thatjewishmoment.com

#### Do a Number

Each of these numbers appears in the *Megillah*. Circle them as you hear them. For extra points, jot down the correct chapter and verse for each!



© Sari Kopitnikoff | @thatjewishmoment | thatjewishmoment.com

and my download-ready puppet show for kids, "That Jewish Kids' Show"--all on my website: thatjewishmoment.com/shop. Like these activities? Please check out my new virtual Purim whodunnit game, "The Bag at the Door,"

### A Search for Things


How many of the following items are mentioned in the *Megillah?* Circle them as you find them. For extra points, jot down the correct chapter and verse for each!



 $\ensuremath{\mathbb C}$ Sari Kopitnikoff | @thatjewishmoment | thatjewishmoment.com

#### Boo Who?

As you listen to the *Megillah*, keep a tally of how many times Haman's name is mentioned.



and my download-ready puppet show for kids, "That Jewish Kids' Show"--all on my website: thatjewishmoment.com/shop. Like these activities? Please check out my new virtual Purim whodunnit game, "The Bag at the Door,"

#### **Enjoyed this packet?**

#### Check out these new, original Purim products from That Jewish Moment!

Hi, I'm Sari! Whether this is your first That Jewish Moment packet, or you've been using these the whole year, I'm glad you're here. I've been hard at work creating fun Jewish products, games, and programs. Take a look below. And happy Purim!



#### A special Purim virtual challenge:

You come home on Purim morning, after being out for a short while, and you see a mysterious *mishloach manot* bag at your door, with no name attached. Someone must have left it there... but whodunnit? Find the hidden clues and piece together bits of the story until you figure out who left the bag.

This is a fun and challenging activity for kids, adults, and families. It's also great for schools, synagogues, and organizations.

An original That Jewish Moment experience.

#### An Interactive Puppet Show for Kids

Explore Purim with Sari and her orangutan friend, Ori. Play some games, engage in activities, make some crafts, and have some laughs. This (pre-recorded) puppet show is for kids ages 3-7 and comes with an activity packet to follow along with the show.



#### Find them both on thatjewishmoment.com/shop.